

Celebrate the social sciences

7-15 November

#ESRCFestival

COVID-19 and councils: impacts, responses and recovery

David Phillips (IFS)
Nicola Morton (LGA)
Richard Watts (Islington Council)
Kamal Panchal (LGA)
Andrew Carter (Centre for Cities)

al IFS



Presentation

David Phillips, Associate Director, IFS

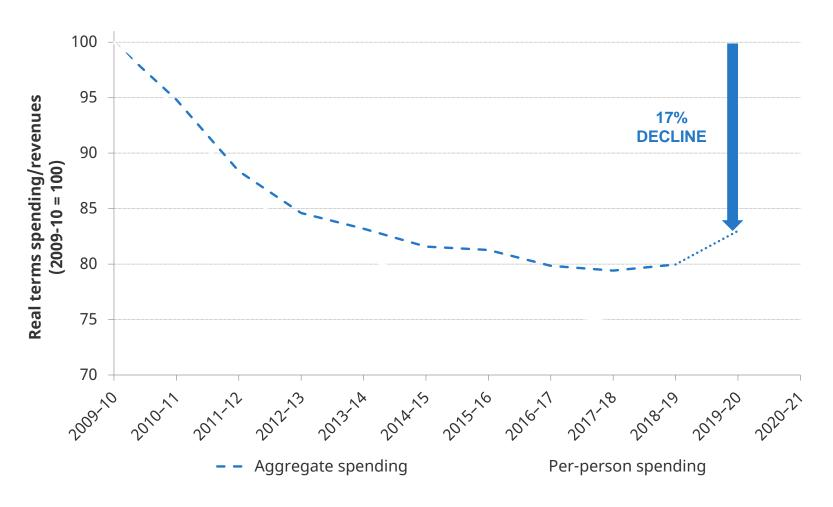
Outline



- How and why has Covid-19 affected councils' finances?
- What is the medium-term outlook for funding?
- What big issues and choices loom?

A near-decade of austerity...

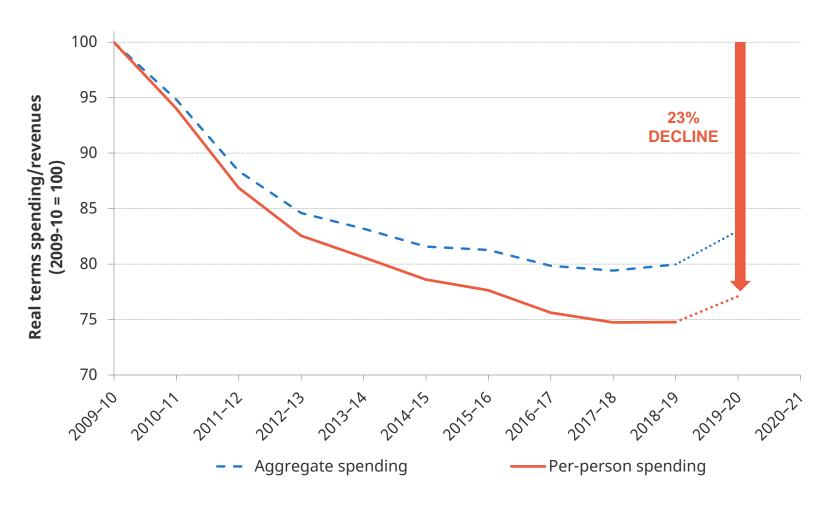




Source: Figure 2.5. of Harris, Hodge and Phillips (2019) 'English local government funding: trends and challenges in 2019 and beyond'

A near-decade of austerity...

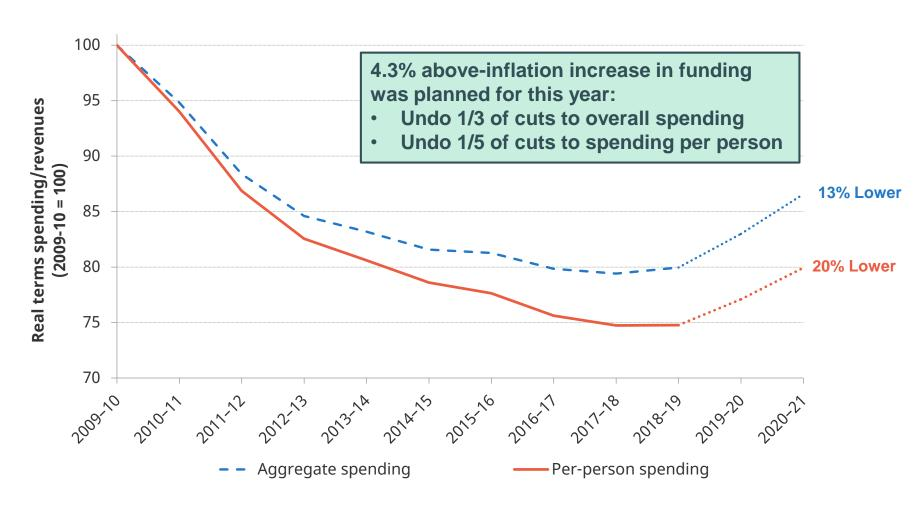




Source: Figure 2.5. of Harris, Hodge and Phillips (2019) 'English local government funding: trends and challenges in 2019 and beyond'

... was due to end

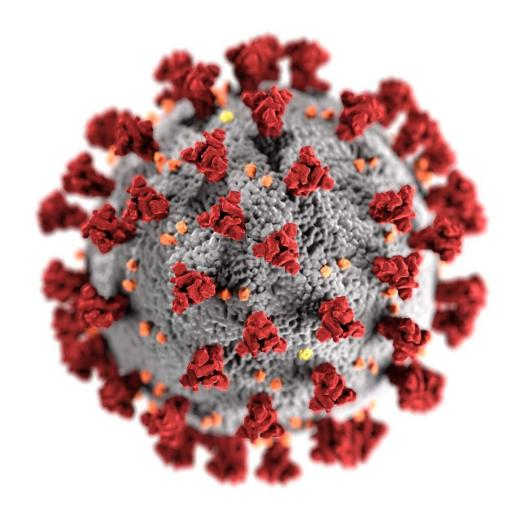




Source: Figure 2.5. of Harris, Hodge and Phillips (2019) 'English local government funding: trends and challenges in 2019 and beyond'

But...





COVID-19 and councils

© Institute for Fiscal Studies

... a new perfect storm

.II IFS







COVID-19 and councils © Institute for Fiscal Studies

Economic impacts...

.II IFS





Numbers on Furlough (millions)



Source: Google Mobility Data, UK.

Source: HMRC.

Number of employees (July 2014 = 100)

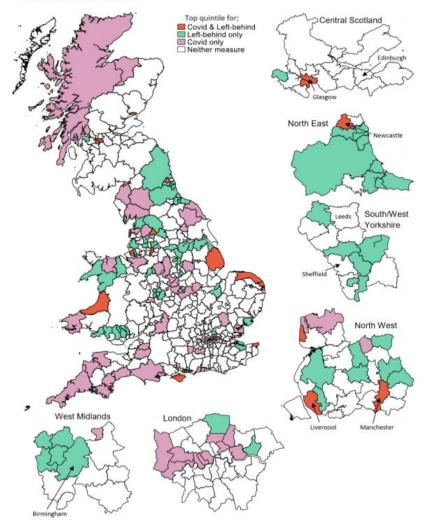


Source: ONS.

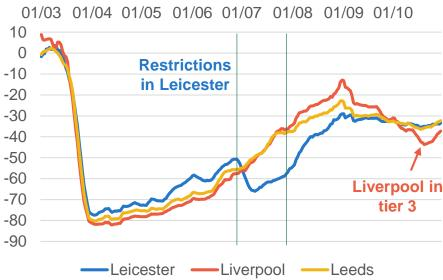
... differ across the country....



Figure 7.4. Areas economically impacted by the COVID-19 crisis and considered 'left behind'



Time in Retail & Leisure Locations



Source: Google Mobility Data, Selected cities.

Source: Davenport and Zaranko (2020).

...and risk & resilience varies



Character at a straight of		and a second		
Choose local authority 1 Type		ydon		
ndicator List	Indicator value Decile - within type (out of 33		(out of 339	
Revenue risk - Sales, Fees and Charges		authorities)	authorities)	
SFCs from off-street parking, PCNs and traffic control as proportion of revenue expenditure, 2018	2%	9	7	
SFCs from planning as proportion of revenue expenditure, 2019	196	4	6	
FCs from culture and related services as proportion of revenue expenditure, 2018	0%	10	10	
SFCs from trade waste as proportion of revenue expenditure, 2018	0%	10	10	
SFCs from all services (excluding schools and social care) as proportion of revenue expenditure, 2018	22%	6	7	
Revenue risk - Commercial income				
Interest and investment income as proportion of revenue expenditure, 2019	3%	2	3	
Commercial property income surplus as proportion of revenue expenditure, 2018	0%	10	10	
Other (non-property) commercial income surplus as proportion of revenue expenditure, 2018	0%	3	3	
Financial resilience and commitments				
Estimated reserves (excl schls and pub health) as proportion of revenue expenditure, Mar 2020	9%	1	1	
Percentage change in level of reserves in year to March 2020	22%	10	10	
Average percentage change in level of reserves, last 3 years	-3%	3	3	
External interest and repayment on principal as proportion of revenue expenditure, 2019	7%	5	5	
Spending on adult and children's social care as proportion of revenue expenditure, 2019	62%	1	1	

...and risk & resilience varies



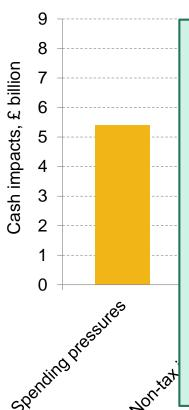
Choose local authority 1	Croydon London borough			Choose local authority 2	Islington London borough	
Туре						
ndicator List	Indicator value	(1 = Most Risk, 1 Decile - within type (out of 33 authorities)	0 = Least Risk) Decile - all LAs (out of 339 authorities)	Indicator value [(1 = Most Risk, 1 Decile - within type (out of 33 authorities)	
venue risk - Sales, Fees and Charges						_
SFCs from off-street parking, PCNs and traffic introl as proportion of revenue expenditure, 2018	2%	9	7	5%	3	5
SFCs from planning as proportion of revenue expenditure, 2019	1%	4	6	196	7	7
Cs from culture and related services as proportion of revenue expenditure, 2018	0%	10	10	2%	2	6
SFCs from trade waste as proportion of revenue expenditure, 2018	0%	10	10	0%	10	10
FCs from all services (excluding schools and social care) as proportion of revenue expenditure, 2018	22%	6	7	24%	5	6
evenue risk - Commercial income						
Interest and investment income as proportion of revenue expenditure, 2019	3%	2	3	0%	8	9
ommercial property income surplus as proportion of revenue expenditure, 2018	0%	10	10	0%	3	4
ther (non-property) commercial income surplus as proportion of revenue expenditure, 2018	0%	3	3	0%	1	2
nancial resilience and commitments						
Estimated reserves (excl schls and pub health) as proportion of revenue expenditure, Mar 2020	9%	1	1	26%	2	2
Percentage change in level of reserves in year to March 2020	22%	10	10	-6%	3	4
verage percentage change in level of reserves, last 3 years	-3%	3	3	2%	5	5
External interest and repayment on principal as proportion of revenue expenditure, 2019	7%	5	5	2%	9	9
Spending on adult and children's social care as proportion of revenue expenditure, 2019	62%	1	1	58%	2	3

http://www.ifs.org.uk/research/local-dashboard

The effect on councils' finances

.I IFS

 Unmet COVID-19 income and spending pressures, even before the recent lockdown measures



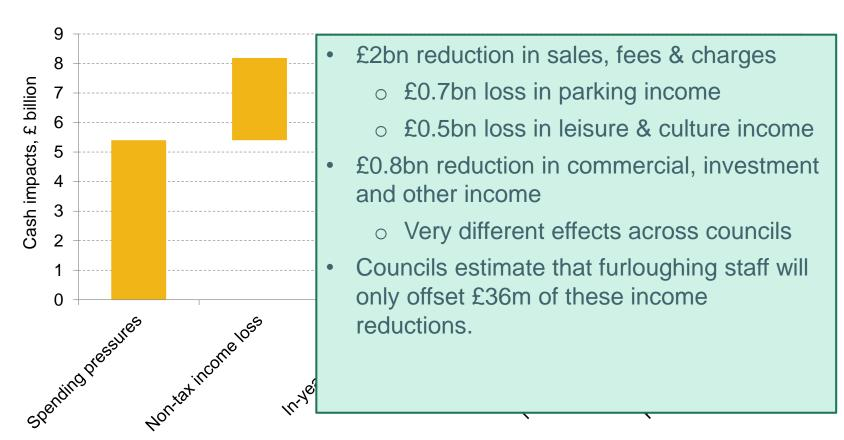
- £2.4bn increase in adult social care spending, mostly due to extra demand (£0.9bn) and higher payments to suppliers (£0.9bn)
- £0.3bn extra on each of children's social care, public health, culture & leisure, and environment
- £0.6bn due to unachieved efficiency savings
- Responding to new needs and responsibilities
 - £262m on Test & Trace
 - £155m to house & support rough-sleepers
 - £91m on support for those shielding
 - £6m a month on providing food

Source: Authors' calculations using councils' financial returns

The effect on councils' finances

.I IFS

 Unmet COVID-19 income and spending pressures, even before the recent lockdown measures

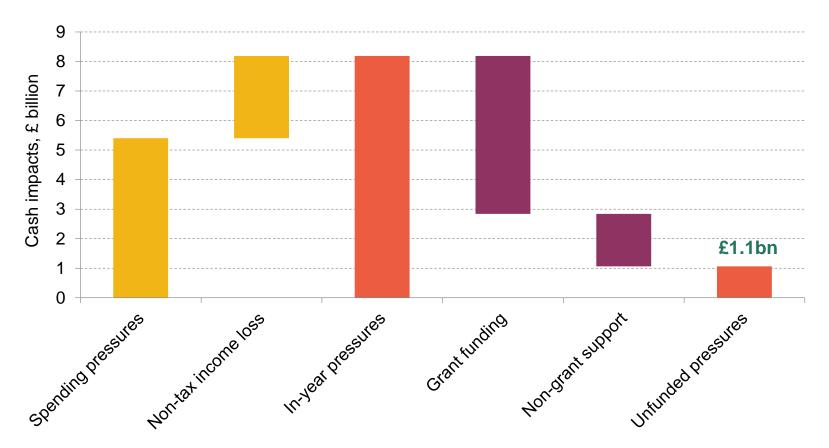


Source: Authors' calculations using councils' financial returns.

The effect on councils' finances

.II IFS

 Unmet COVID-19 income and spending pressures, even before the recent lockdown measures



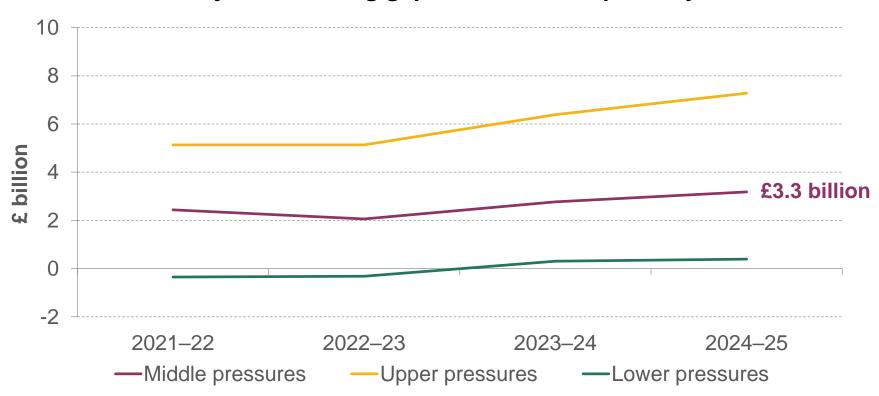
Source: Authors' calculations using councils' financial returns

Medium term outlook

.II IFS

 Medium- and longer-term funding gap, with spending needs set to increase faster than available funding

Projected funding gap if council tax up 2% a year

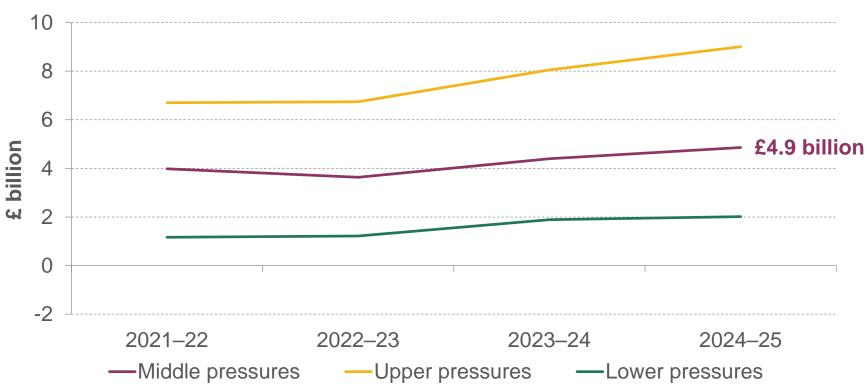


Source: Figure 3.2. of Ogden, Phillips and Spiliotis (2020) 'COVID-19 and English council funding: what is the medium-term outlook?'

Medium term outlook

 Medium- and longer-term funding gap, with spending needs set to increase faster than available funding



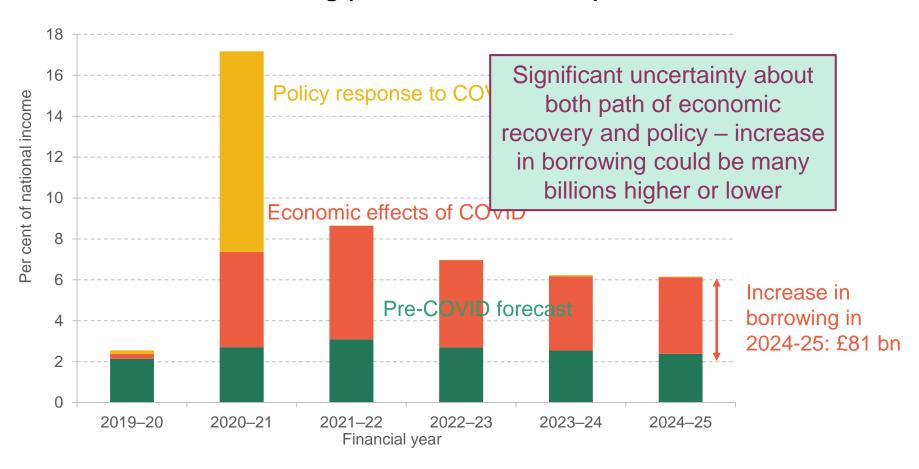


Source: Figure 3.3. of Ogden, Phillips and Spiliotis (2020) 'COVID-19 and English council funding: what is the medium-term outlook?'

Weak national public finances...



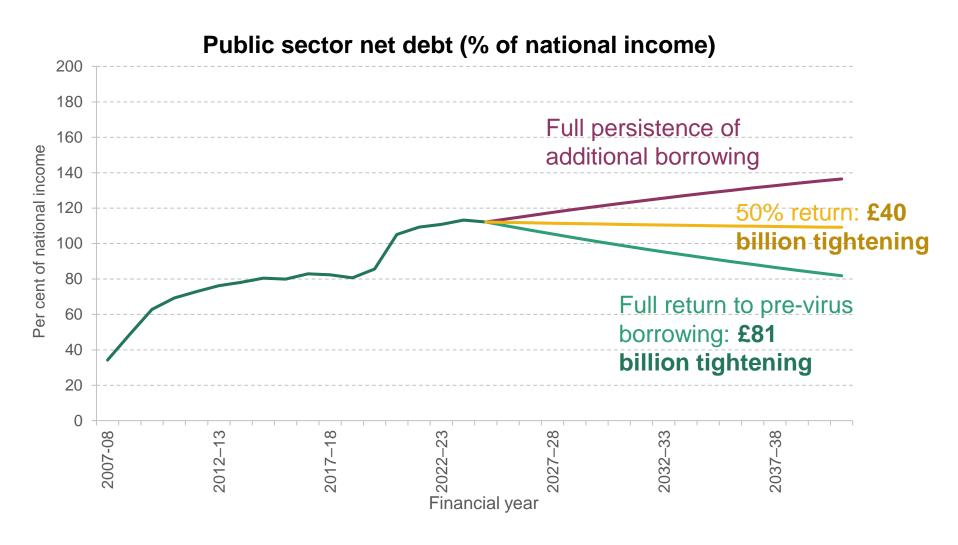
Public sector borrowing (% of national income), Central Scenario



Source: Figure 4.2 of Emmerson & Stockton (2020), 'Outlook for the public finances', IFS Green Budget 2020.

... mean action will need taking





Source: Figure 4.15 of Emmerson & Stockton (2020), 'Outlook for the public finances', IFS Green Budget 2020.

Looming issues and choices

.II IFS

- How to repair the public finances and when to start setting out plans
- How much funding to provide councils and in what way
 - Additional grant funding
 - Additional locally raised revenues

Looming issues and choices

.II IFS

- How to repair the public finances and when to start setting out plans
- How much funding to provide councils and in what way
- How to progress funding reforms
 - Taking account of COVID-19 impact on different councils' needs

Looming issues and choices

.II IFS

- How to repair the public finances and when to start setting out plans
- How much funding to provide councils and in what way
- How to progress funding reforms
- The role of local and national government in:
 - Major public service policies (e.g social care)?
 - Economic recovery and levelling up?

Need to align expectations, policy and funding

IIIIFS Thank You

www.ifs.org.uk/research/local-dashboard

www.ifs.org.uk/research/local-finance

Panel and Q&A

Nicola Morton – Finance Director, LGA

Cllr Richard Watts – Resources Chair, LGA and Leader of Islington Borough Council

Kamal Panchal – Senior Advisor, LGA

Andrew Carter – Director, Centre for Cities

David Phillips – Associate Director, IFS



Celebrate the social sciences

7-15 November

#ESRCFestival

COVID-19 and councils: impacts, responses and recovery

David Phillips (IFS)
Nicola Morton (LGA)
Richard Watts (Islington Council)
Kamal Panchal (LGA)
Andrew Carter (Centre for Cities)

ılıfs