# Socioeconomic inequalities in the use of NHS care in England

Anita Charlesworth

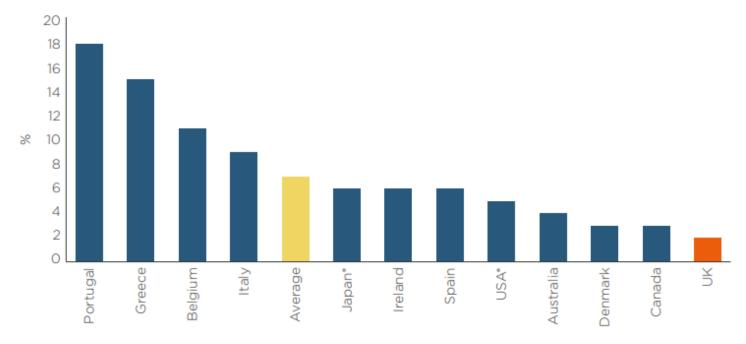
Director of Research and REAL Centre

(Research and Economic Analysis for the Long term)





## Proportion of people spending more than 10% of income in out-of-pocket health care charges (2010)

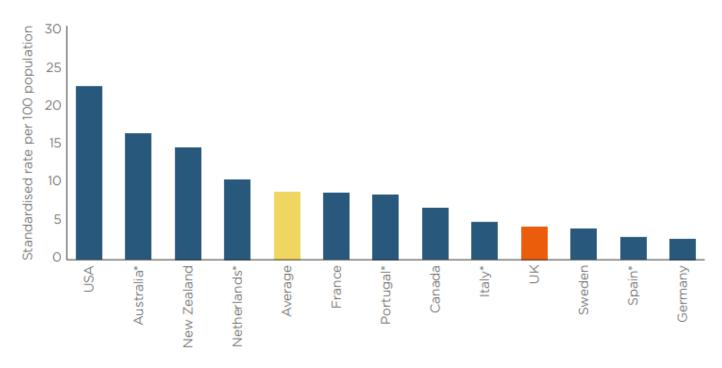


<sup>\*</sup> USA data 2013; Japan data 2008.

Source: World Bank 'Out-of pocket health care expenditure' indicator. 46



## Proportion of people who skipped a consultation due to cost (2016 or nearest year)

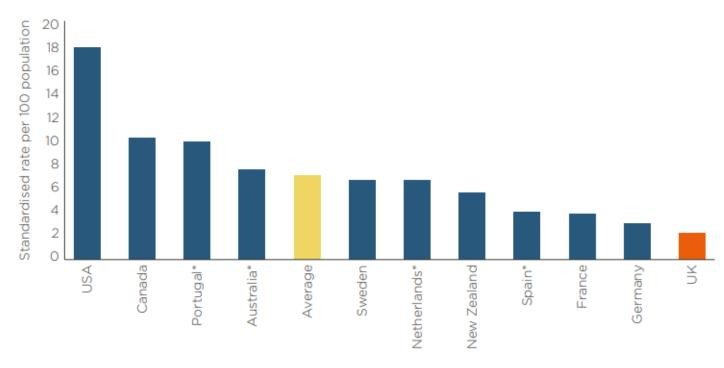


Source: OECD 'Health care quality indicators'.45

<sup>\*</sup> Denotes an OECD data source other than Commonwealth Fund survey.



## Proportion of people who skipped a prescription medicine due to cost (2016 or nearest year)

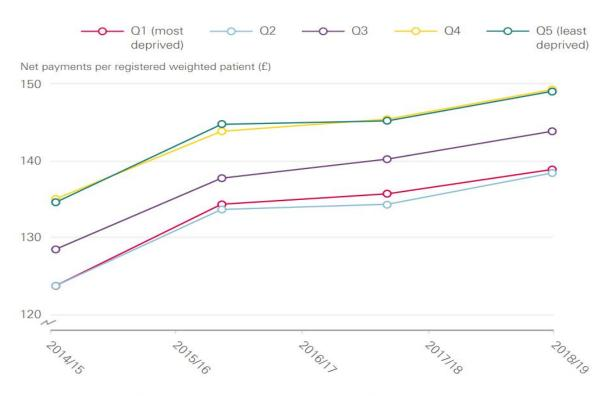


Source: OECD 'Health care quality indicators. 45

<sup>\*</sup> Denotes an OECD data source other than Commonwealth Fund survey.



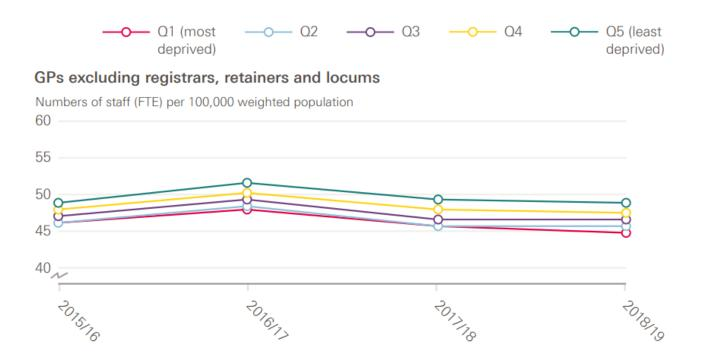
#### Trends in GP practice payments per patient by neighbourhood deprivation



Source: Data are from NHS Digital, ONS, and MHCLG quintiles aggregated from LSOA 2011 neighbourhoods

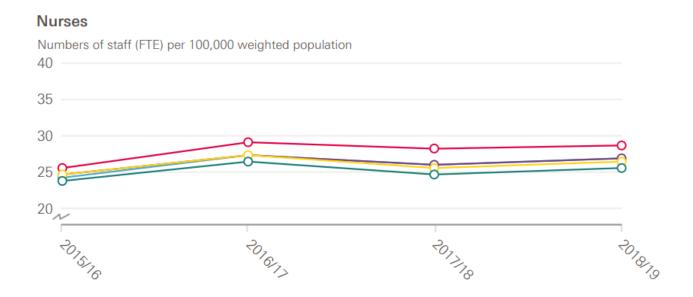


### Trends in general practice workforce supply per 100,000 population by neighbourhood deprivation



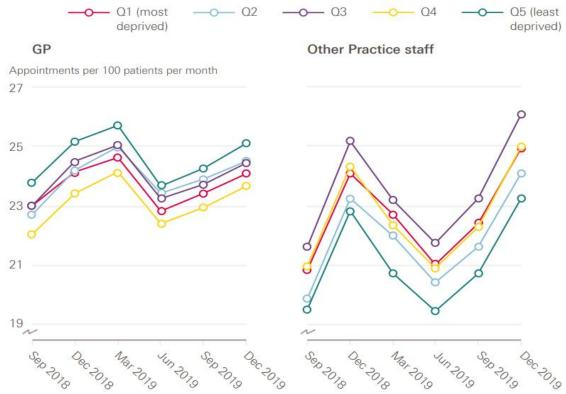


### Trends in general practice workforce supply per 100,000 population by neighbourhood deprivation



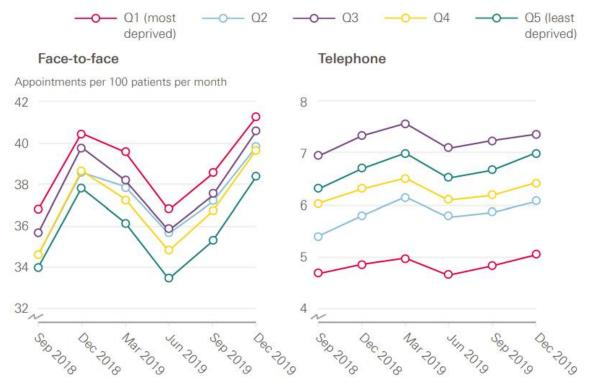


#### Trends in primary care appointments carried out by GPs or other practice staff by neighbourhood deprivation





#### Trends in face-to-face and telephone appointments by neighbourhood deprivation

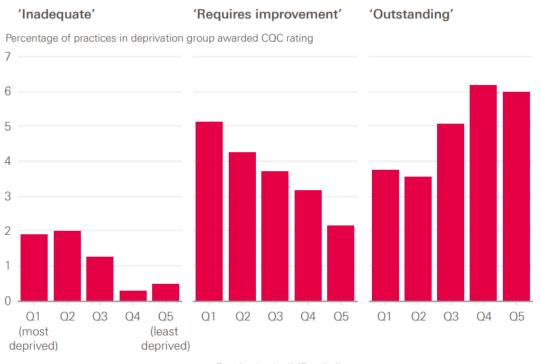


Source: Data are from NHS Digital (appointments) and DWP (index of multiple deprivation) based on LSOA 2011 neighbourhoods

Note: scales differ between charts, the majority of appointments are face-to-face



#### Trends in CQC rating by neighbourhood deprivation

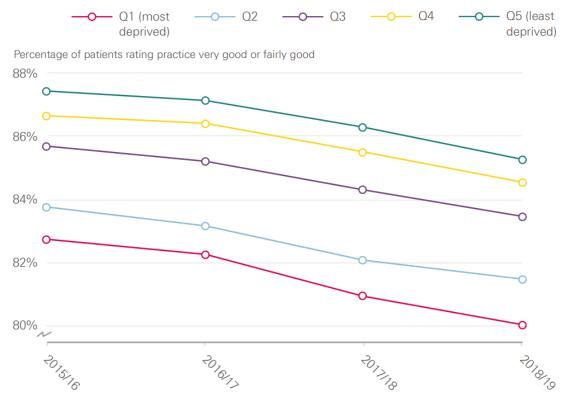


Deprivation by IMD quintile

Source: Data are from the Care Quality Commission (CQC) and DWP (index of multiple deprivation based on LSOA 2011 neighbourhoods



#### Trends in patient satisfaction score by neighbourhood deprivation



#### Thank you

