



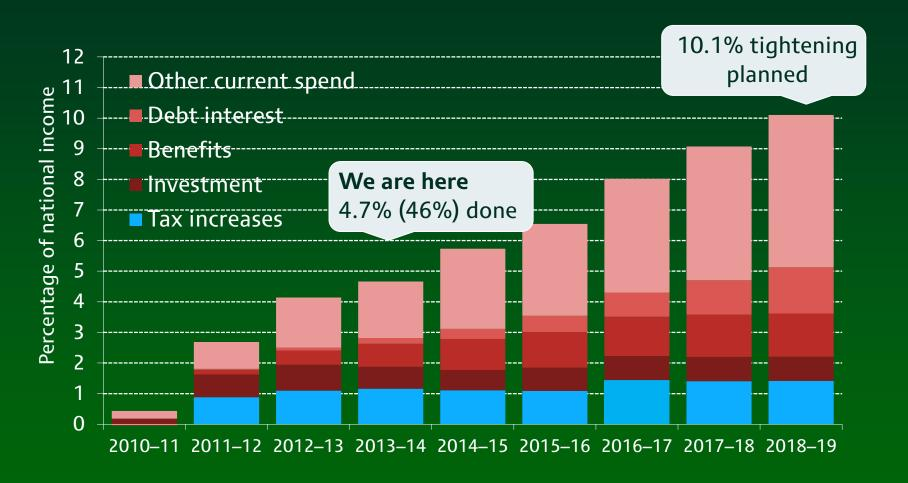
#### Budget 2014: don't forget austerity...

Carl Emmerson, Presented to BBC journalists, NBH, London, 10<sup>th</sup> March 2014 Paul Johnson, Presented to BBC journalists, Millbank, London, 13<sup>th</sup> March 2014

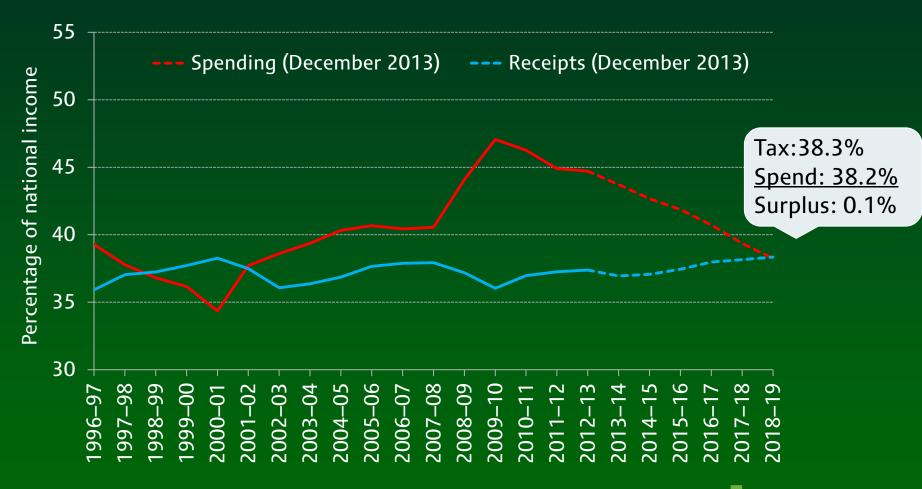
(www.ifs.org.uk/budgets/showindex)



## The planned consolidation



## Bringing tax and spend back to pre-crisis levels





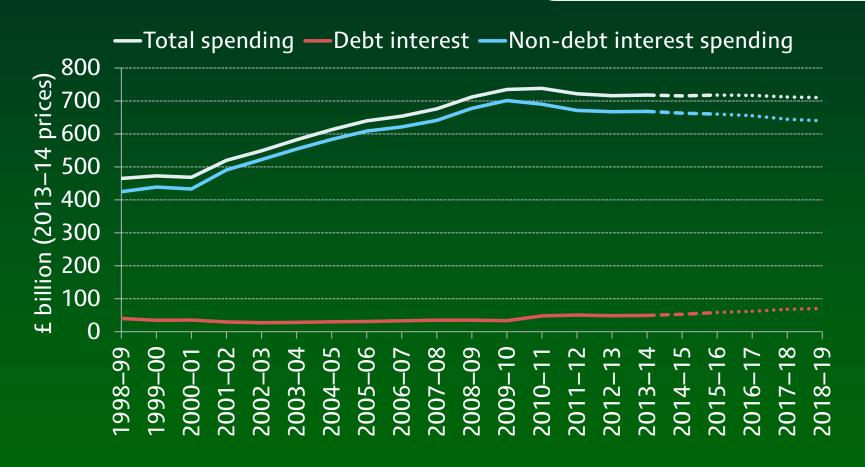
#### Planned cuts to spending

#### 2010-11 to 2018-19:

Total spending: -3.8% (-£28.3bn)

Debt interest: +46.9% (+£22.5bn)

Non-debt interest: -7.4% (-£50.8bn)





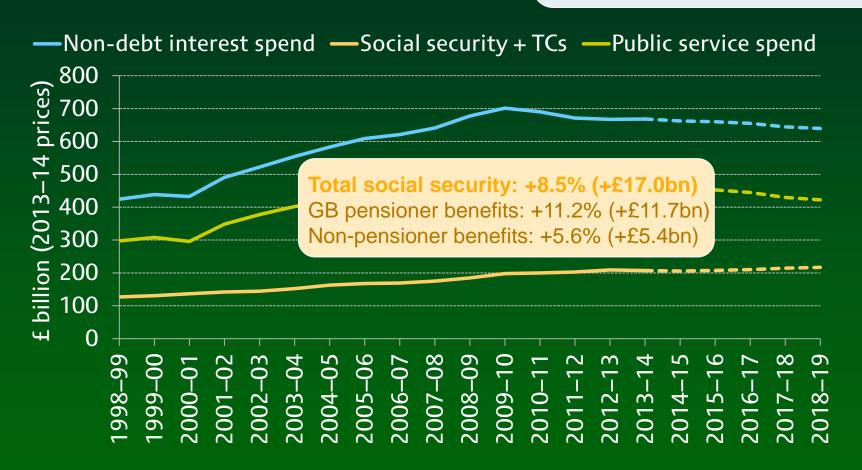
#### Planned cuts to spending

#### 2010-11 to 2018-19:

Non-debt interest: -7.4% (-£50.8bn)

Social security: +8.5% (+£17.0bn)

Public services: -13.8% (-£67.8bn)





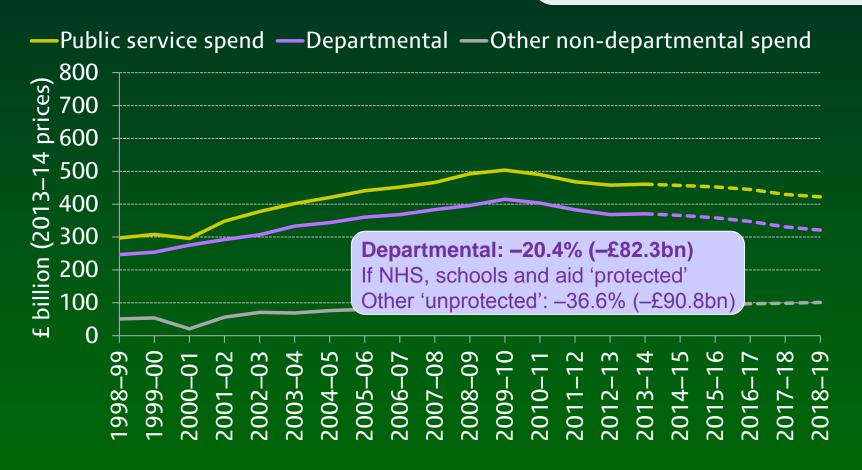
## Planned cuts to spending

#### 2010-11 to 2018-19:

Public services: -13.8% (-£67.8bn)

Departmental: -20.4% (-£82.3bn)

Other non-dept.: +16.8% (+£14.6bn)





# Near-term growth likely to be revised up...



# Near-term growth likely to be revised up

	2014	2015	2016	2017	2018
Office for Budget Responsibility					
December 2013	2.4	2.2	2.6	2.7	2.7



# Near-term growth likely to be revised up

	2014	2015	2016	2017	2018
Office for Budget Responsibility					
December 2013	2.4	2.2	2.6	2.7	2.7
Av. independent forecasters					
November 2013	2.4	2.4	2.4	2.2	_
Bank of England					
November 2013	2.8	2.3	2.5	_	_



# Near-term growth likely to be revised up

	2014	2015	2016	2017	2018
Office for Budget Responsibility					
December 2013	2.4	2.2	2.6	2.7	2.7
Av. independent forecasters					
November 2013	2.4	2.4	2.4	2.2	_
February 2014	2.7	2.5	2.4	2.4	2.4
Change	+0.3	+0.1	0.0	+0.2	_
Bank of England					
November 2013	2.8	2.3	2.5	_	_
February 2014	3.4	2.7	2.8	-	_
Change	+0.6	+0.4	+0.3	_	_



#### **Forecasts**

- Headline public finances might not be significantly improved
  - while near-term growth up, near-term inflation likely down
  - nominal GDP more important than real GDP for revenues
- OBR December 2013 forecast borrowing in 2013–14 of £111.2bn
  - data from first ten months suggest it is on course (£109bn)
- Key judgement for OBR is how much spare capacity exists
  - less spare capacity means less scope for future growth
- Business surveys of capacity utilisation and recent sharp fall in unemployment might suggest less spare capacity
- But business surveys are difficult to interpret and many employees report they would like to work more hours
- OBR could decide not to revise down estimated spare capacity
  - for example they did this in December 2012



#### Policies already in the pipeline

- Giveaways (from April 2014 unless otherwise stated)
  - personal allowance increased to £10k
  - NICs employment allowance of £2k introduced for most employers
  - corporation tax rate cut from 23p to 21p and to 20p in April 2015
  - business rates cut in April 2014 and 'temporary' small firm relief for small firms extended to April 2015
  - employer NICs abolished for (most) under 21s from April 2015
  - up to £1,000 of personal allowance transferable between adults who are married or in a civil partnership from April 2015
  - fuel duties frozen until September 2015
  - 'tax-free childcare' phased in from September 2015



## Policies already in the pipeline

#### Takeaways

- annual pension contribution limit reduced from £50k to £40k, and lifetime limit reduced from £1.5m to £1.25m from April 2014
- alcohol and tobacco duties to rise by 2% more than RPI
- most working age benefits, public sector pay, and higher rate threshold to be indexed by smaller of CPI or 1% in April 2014 and April 2015
- enhanced temporary Annual Investment Allowance to expire on 31
  December 2014



## Likely/possible announcements

- Level of the new welfare cap to be announced
- Further increases in the personal allowance?
- Increased support for savers?
- Increases to the annual investment allowance?
- Freezing carbon price floor?
- Increase in the minimum wage?



## Level of the new welfare cap to be announced

- Budget to set a cash cap for "welfare in scope" spending for four years from April 2015
  - central government spending on social security and tax credit less state pension, JSA and JSA passported housing benefit
- December 2013 Autumn Statement forecast "welfare in scope" spending of £118.8bn in 2015–16 rising to £126.9bn in 2018–19
- Cap breached if
  - projected spending rises above cap as a result of a policy change
  - or rises above a forecast margin as a result of a forecasting change
- If welfare spending rises undesirably then forcing an active decision could lead to better policy making

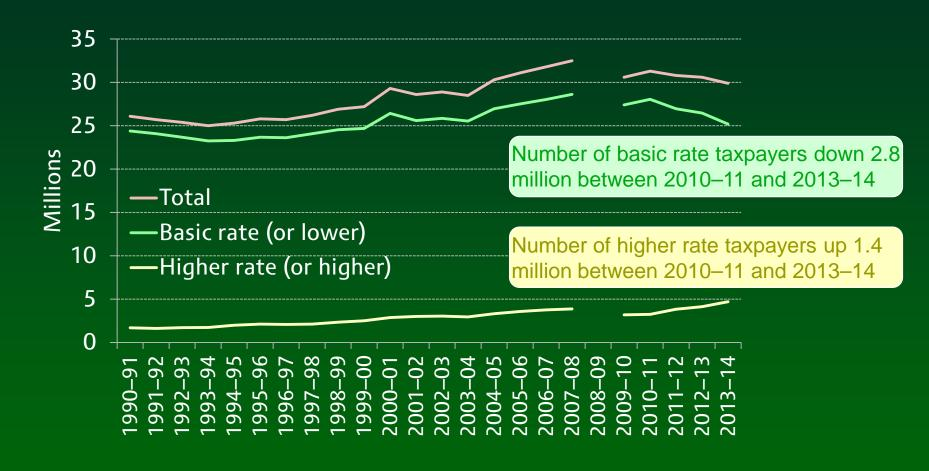


#### Further increases in the personal allowance?

- Already increased to £10,000 in April 2014
  - increase of £2,545 at cost of £10.7 billion per year, taken 2.0 million out of income tax relative to the system Labour bequeathed
  - higher-rate threshold cut by £4,910 creating 1.1 million more higher rate income tax payers relative to the system Labour bequeathed



## Number of taxpayers over time





## Further increases in the personal allowance?

- Already increased to £10,000 in April 2014
  - increase of £2,545 at cost of £10.7 billion per year, taken 2.0 million out of income tax relative to the system Labour bequeathed
  - higher-rate threshold cut by £4,910 creating 1.1 million more higher rate income tax payers relative to the system Labour bequeathed
- By default would rise to £10,220 in April 2015
  - increase to £10,500 and not letting higher-rate taxpayers gain would cost around £1 billion, but would create more higher-rate taxpayers
  - keeping the number of higher-rate taxpayers unchanged (from this reform) and allowing them to gain the same amount would cost around £1.4 billion
- Largest gains would be in the upper middle of the income distribution
- If objective is to help the low paid a better tax cut would be to take people out of employee National Insurance



## Increased support for savers?

- In opposition George Osborne proposed exempting saving income from basic rate tax
- This wouldn't cost much now as interest rates low, but would be a significant medium-term giveaway
  - largest gains would be towards the top of the income distribution
- Could extend ISA limits
  - returns on funds held in ISAs not subject to income tax or capital gains tax
  - from April 2014 up to £11,880 can be placed in an ISA, and up to half this amount can go into a cash ISA
- Good reasons not to tax interest income



#### Increases to the annual investment allowance?

- Firms can offset 100% of plant & machinery investment against corporation tax up to the value of the Annual Investment Allowance
- Autumn Statement 2012 temporarily increased this allowance from £25k to £250k for two years from 1 January 2013
  - cost £670 million in 2013–14
- CBI have called for the higher limit to be extended
- Making the higher AIA permanent (and potentially widening its scope) would be attractive



## Freezing carbon price floor?

- Carbon price floor is a tax on fossil fuels used to produce electricity
  - tops the price of carbon up to a floor
  - current policy: £18/tonne in 2015–16, target of £30/tonne in 2020
  - household bills up £10 p.a. in 2015–16, £30 in 2020 and raises £1bn for HMT now, rising to £1.8bn in 2020
- Encourages investment in low-carbon electricity generation
  - boosts expected return by reducing downside risk
- But also advantages imports of carbon intensive goods over domestic production
- Widespread speculation this is going to be frozen in the Budget
  - would reduce cost of electricity for domestic firms and households
  - would also reduce incentive to invest in low-carbon electricity generation



## Increase in the minimum wage?

- Minimum wage currently £6.31 an hour for those aged over 20
- George Osborne and Vince Cable (among others) have said they want to see an above-inflation increase
- Minimum wage has risen slightly compared to average earnings since the recession, but has fallen by 5% in real terms
- Broad consensus is that so far there has been little evidence of negative employment effects
  - but any large increase would carry risks
- Low Pay Commission has recommended an increase of 3.0% in October 2014 bringing it up to £6.50 an hour
  - recommendation likely to be approved in the Budget?



#### **Conclusions**

- Forecasts
  - 2014: real growth revised up and inflation revised down
  - 2013–14: headline deficit left broadly unchanged (at around £110bn)
- Key judgement for OBR is how to revise estimate of spare capacity
  - determinant of future growth and therefore need for further austerity
- Many measures already in the pipeline
- Level of new welfare cap and minimum wage to be announced
- Possible new announcements include
  - further increase to personal allowance in April 2015?
  - extension of annual investment allowance from January 2015?
- Whatever happens much austerity lies ahead, in particular planned cuts to day-to-day spending by government









Budget 2014: don't forget austerity...

Carl Emmerson

Presentation to BBC journalists, Broadcasting House, London, 10<sup>th</sup> March 2014 (www.ifs.org.uk/budgets/showindex)

